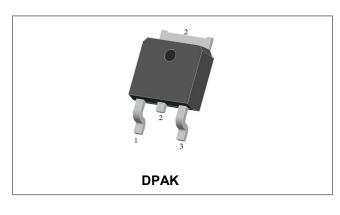


STD2060C

Technical Data Data Sheet N1911, Rev. A

RoHS 🗭

STD2060C SCHOTTKY RECTIFIER



Features

- 150°C T_J operation
- Ultralow forward voltage drop
- High purity, high temperature epoxy encapsulation for enhanced mechanical strength and moisture resistance
- High frequency operation
- Guard ring for enhanced ruggedness and long term reliability
- Trench MOS Schottky technology
- This is a Pb Free Device
- All SMC parts are traceable to the wafer lot
- Additional testing can be offered upon request

Circuit Diagram



Applications

- Switching power supply
- Converters
- Free-Wheeling diodes
- Reverse battery protection

Maximum Ratings:

| Characteristics | Symbol | Condition | Max. | Units |
|--|--|--|-------------------------------|-------|
| Peak Repetitive Reverse Voltage Working Peak Reverse Voltage DC Blocking Voltage | V _{RRM} V _{RWM} V _R | - | 60 | V |
| Average Rectified Forward Current | I _{F (AV)} | 50% duty cycle @Tc=95°C, rectangular wave form | 10(Per Leg) 20(Per Device) | А |
| Peak One Cycle Non-Repetitive Surge Current(Per Leg) | IFSM | 8.3ms, Half Sine pulse | 100 | А |

Electrical Characteristics:

| Characteristics | Symbol | Condition | Тур. | Max. | Units |
|-------------------------------------|-----------------|---|--------------|-----------|-------|
| Forward Voltage Drop (Per Leg) * | V _{F1} | @ 5A, Pulse, TJ = 25 °C @ 10A, Pulse, TJ = 25 °C | 0.48 0.60 | - 0.68 | V |
| | V _{F2} | @ 5A, Pulse, TJ = 125 °C @ 10A, Pulse, TJ = 125 °C | 0.41 0.57 | - 0.65 | V |
| Reverse Current (Per Leg) * | I _{R1} | $@V_R = rated V_R$ T _J = 25 °C | 26 | 850 | uA |
| | I _{R2} | $@V_R = rated V_R$ T _J = 125 °C | 10 | 40 | mA |
| Junction Capacitance(Per Leg) | Ст | @V _R = 5V, T _C = 25 °C f _{SIG} = 1MHz | 364 | - | pF |

* Pulse width < 300 µs, duty cycle < 2%

- China Germany Korea Singapore United States •
- http://www.smc-diodes.com sales@ smc-diodes.com •



STD2060C

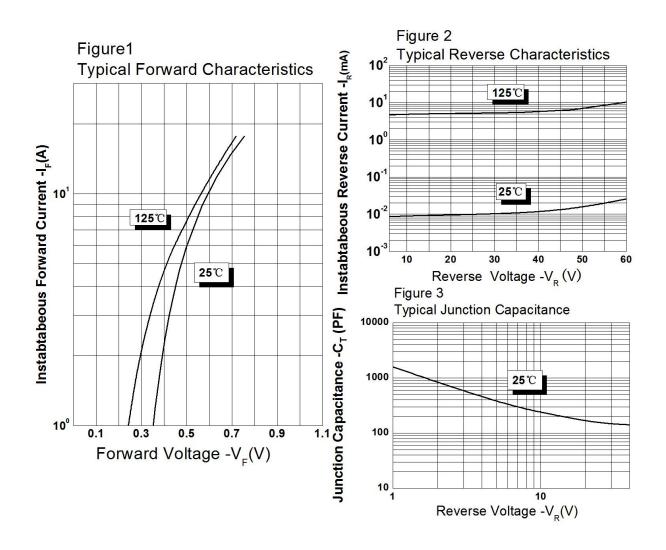
RoHS 🗭

Technical Data Data Sheet N1911, Rev. A

Thermal-Mechanical Specifications:

| Characteristics | Symbol | Condition | Specification | Units |
|---|------------------|--------------|---------------|-------|
| Junction Temperature | TJ | - | -55 to +150 | °C |
| Storage Temperature | T _{stg} | - | -55 to +150 | °C |
| Typical Thermal Resistance Junction to Case(Per Leg) | R _{θJC} | DC operation | 2 | °C/W |
| Approximate Weight | wt | - | 0.39 | g |
| Case Style | DPAK | | | |

Ratings and Characteristics Curves



China - Germany - Korea - Singapore - United States http://www.smc-diodes.com - sales@ smc-diodes.com -



Technical Data Data Sheet N1911, Rev. A

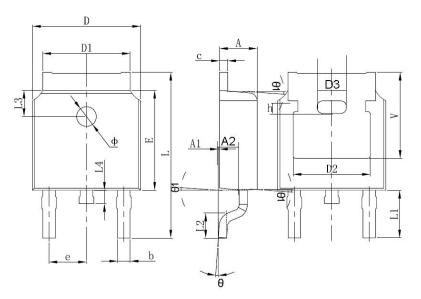
-1 DIDDE

RoHS

Mechanical Dimensions DPAK

-1

SOLUTIONS



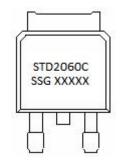
| SYMBOL | Millimeters | | Inches | | |
|--------|-------------|-------|------------|-------|--|
| STNBUL | Min. | Max. | Min. | Max. | |
| A | 2.20 | 2.40 | 0.087 | 0.094 | |
| A1 | 0.00 | 0.127 | 0.000 | 0.005 | |
| b | 0.66 | 0.86 | 0.026 | 0.034 | |
| С | 0.46 | 0.60 | 0.018 | 0.024 | |
| D | 6.50 | 6.70 | 0.256 | 0.264 | |
| D1 | 5.13 | 5.46 | 0.202 | 0.215 | |
| D2 | 4.83 REF. | | 0.190 REF. | | |
| E | 6.00 | 6.20 | 0.236 | 0.244 | |
| е | 2.186 | 2.386 | 0.086 | 0.094 | |
| L | 9.70 | 10.40 | 0.381 | 0.409 | |
| L1 | 2.90 REF. | | 0.144 REF. | | |
| L2 | 1.40 | 1.70 | 0.055 | 0.067 | |
| L3 | 1.60 REF. | | 0.063 REF. | | |
| L4 | 0.60 | 1.00 | 0.024 | 0.039 | |
| Φ | 1.10 | 1.30 | 0.043 | 0.051 | |
| Θ | 0° | 8° | 0° | 8° | |
| h | 0.00 | 0.30 | 0.000 | 0.012 | |
| V | 5.35 REF. | | 0.211 REF. | | |

Ordering Information

| Device | Package | Shipping |
|----------|---------|----------------|
| STD2060C | DPAK | 2500pcs / reel |

For information on tape and reel specifications, including part orientation and tape sizes, please refer to our tape and reel packaging specification.

Marking Diagram



Where XXXXX is YYWWL

ST

D 20

60

C SSG

YY WW

L

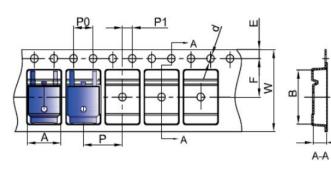
- = Device Type

 - Package type
 Forward Current (20A)
 Reverse Voltage(60V)
 - = Configuration = SSG

 - = Year = Week
 - = Lot Number

Cautions: Molding resin Epoxy resin UL:94V-0

Carrier Tape Specification DPAK



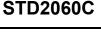
| 0/41201 | Millimeters | | |
|---------|-------------|-------|--|
| SYMBOL | Min. | Max. | |
| А | 6.80 | 7.00 | |
| В | 10.40 | 10.60 | |
| С | 2.60 | 2.80 | |
| d | Φ1.45 | Φ1.65 | |
| E | 1.65 | 1.85 | |
| F | 7.40 | 7.60 | |
| P0 | 3.90 | 4.10 | |
| Р | 7.90 | 8.10 | |
| P1 | 1.90 | 2.10 | |
| W | 15.90 | 16.30 | |

• China - Germany - Korea - Singapore - United States •

• http://www.smc-diodes.com - sales@ smc-diodes.com •



Technical Data Data Sheet N1911, Rev. A





DISCLAIMER:

1- The information given herein, including the specifications and dimensions, is subject to change without prior notice to improve product characteristics. Before ordering, purchasers are advised to contact the SMC - Sangdest Microelectronics (Nanjing) Co., Ltd sales department for the latest version of the datasheet(s).

2- In cases where extremely high reliability is required (such as use in nuclear power control, aerospace and aviation, traffic equipment, medical equipment, and safety equipment), safety should be ensured by using semiconductor devices that feature assured safety or by means of users' fail-safe precautions or other arrangement.

3- In no event shall SMC - Sangdest Microelectronics (Nanjing) Co., Ltd be liable for any damages that may result from an accident or any other cause during operation of the user's units according to the datasheet(s). SMC - Sangdest Microelectronics (Nanjing) Co., Ltd assumes no responsibility for any intellectual property claims or any other problems that may result from applications of information, products or circuits described in the datasheets.

4- In no event shall SMC - Sangdest Microelectronics (Nanjing) Co., Ltd be liable for any failure in a semiconductor device or any secondary damage resulting from use at a value exceeding the absolute maximum rating.

5- No license is granted by the datasheet(s) under any patents or other rights of any third party or SMC - Sangdest Microelectronics (Nanjing) Co., Ltd.

6- The datasheet(s) may not be reproduced or duplicated, in any form, in whole or part, without the expressed written permission of SMC - Sangdest Microelectronics (Nanjing) Co., Ltd.

7- The products (technologies) described in the datasheet(s) are not to be provided to any party whose purpose in their application will hinder maintenance of international peace and safety nor are they to be applied to that purpose by their direct purchasers or any third party. When exporting these products (technologies), the necessary procedures are to be taken in accordance with related laws and regulations.

http://www.smc-diodes.com - sales@ smc-diodes.com -